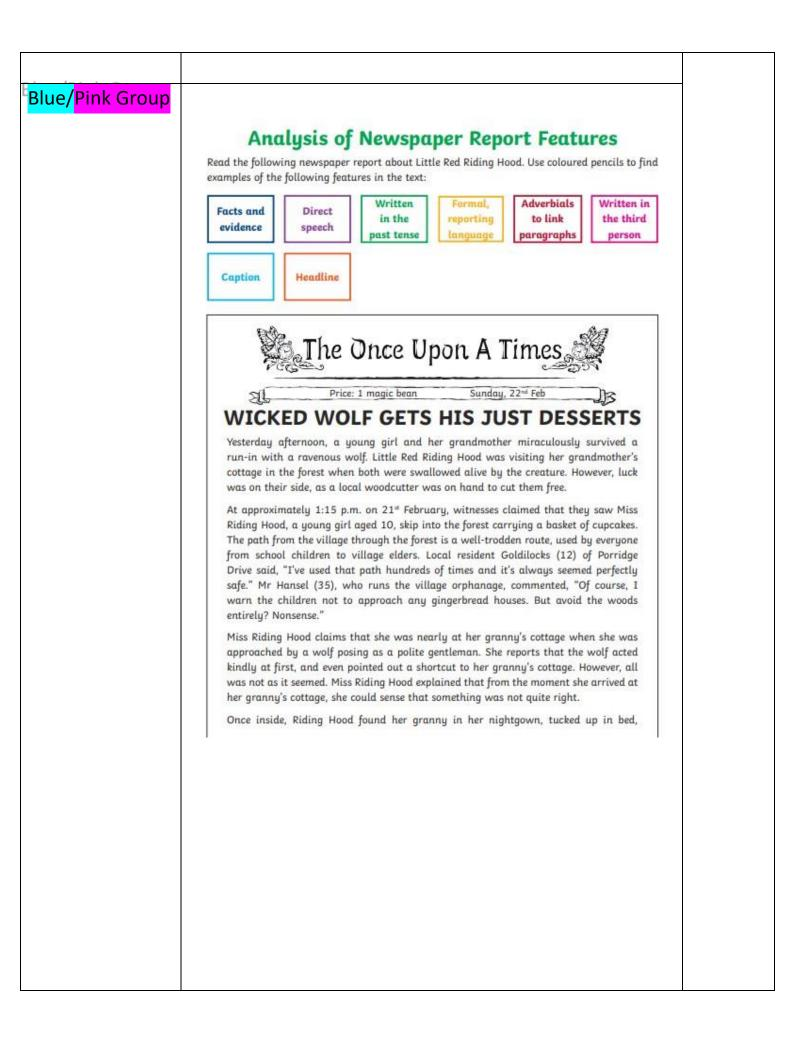
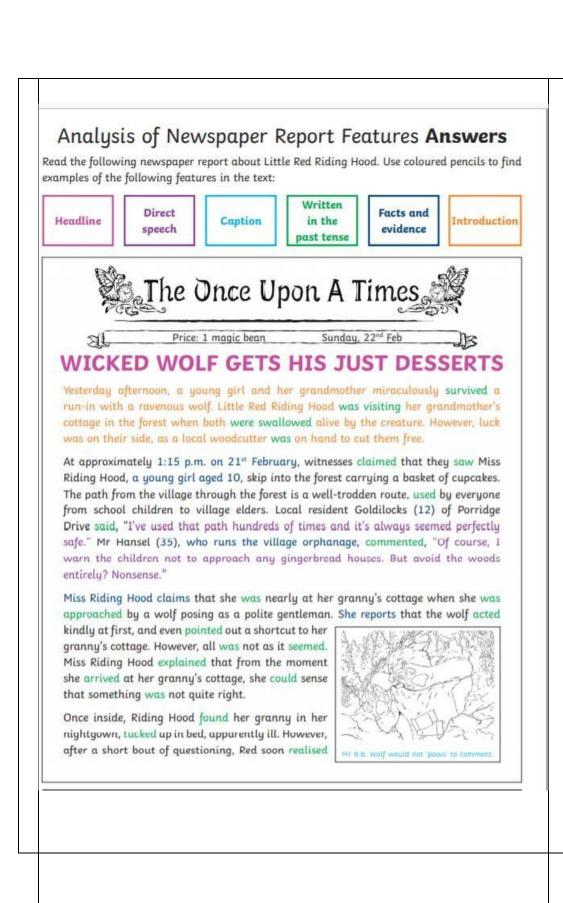
## Challenge 5 **Green group** Identifying **Analysis of Newspaper Report Features** features in а Read the following newspaper report about Little Red Riding Hood. Use coloured pencils to fi newspaper examples of the following features in the text: Written report Facts and Direct Headline Caption in the Introductio speech evidence past tense The Once Upon A Times Sunday, 22<sup>nd</sup> Feb Price: 1 magic bean AI WICKED WOLF GETS HIS JUST DESSERTS Yesterday afternoon, a young girl and her grandmother miraculously survived a run-in with a ravenous wolf. Little Red Riding Hood was visiting her grandmother's cottage in the forest when both were swallowed alive by the creature. However, luck was on their side, as a local woodcutter was on hand to cut them free. At approximately 1:15 p.m. on 21st February, witnesses claimed that they saw Miss Riding Hood, a young girl aged 10, skip into the forest carrying a basket of cupcakes. The path from the village through the forest is a well-trodden route, used by everyone from school children to village elders. Local resident Goldilocks (12) of Porridge Drive said, "I've used that path hundreds of times and it's always seemed perfectly safe." Mr Hansel (35), who runs the village orphanage, commented, "Of course, I warn the children not to approach any gingerbread houses. But avoid the woods entirely? Nonsense." Miss Riding Hood claims that she was nearly at her granny's cottage when she was approached by a wolf posing as a polite gentleman. She reports that the wolf acted kindly at first, and even pointed out a shortcut to her granny's cottage. However, all was not as it seemed. Miss Riding Hood explained that from the moment she arrived at her granny's cottage, she could sense that something was not quite right. Once inside, Riding Hood found her granny in her nightgown, tucked up in bed, apparently ill. However, after a short bout of questioning, Red soon realised Mr B.B. Wolf would not 'paws' to commen

Itime   Direct speech   Caption   Written in the past tense   Facts and evidence     It the person to whom she was speaking was not her granny at all, but the wolf isguise.   Introduction     s Riding Hood alleges that both she and her granny were gobbled whole by the ning beast. "I found Granny alive, but very uncomfortable, inside the wolf's mach," she told The Once Upon a Times.     or ten traumatic minutes inside the wolf, the pair were freed by an axe-wielding odcutter.     soon as I saw the wolf on the bed, I knew that something was wrong," stated the oic woodcutter. "You divin' have to be a genuis to work out where Granny and had ended up. He'd had the old lady for starters and her granddughter for the in course."     s Riding Hood's ther the y are said to be recovering well. Meanwhile, Mayor tel has announced plans for an investigation into the cunning, wolfish activity in rytale Forest. If she fails to act, could our beloved forest be lost forever?	Analysis of Newspaper Report Features					
disguise. s Riding Hood alleges that both she and her granny were gobbled whole by the ming beast. "I found Granny alive, but very uncomfortable, inside the wolf's mach," she told The Once Upon a Times. er ten traumatic minutes inside the wolf, the pair were freed by an axe-wielding odcutter. soon as I saw the wolf on the bed, I knew that something was wrong," stated the oic woodcutter. "You didn't have to be a genius to work out where Granny and I had ended up. He'd had the old lady for starters and her granddaughter for the in course." s Riding Hood and her grandmother are now staying with Miss Riding Hood's ther in the village, where they are said to be recovering well. Meanwhile, Mayor tel has announced plans for an investigation into the cunning, wolfish activity in	lline Direct Caption in the Facts and Introduction					
	IlineDirect speechCaptionin the past tenseFacts and evidenceIntroductiont the person to whom she was speaking was not her granny at all, but the wolf disguise.s Riding Hood alleges that both she and her granny were gobbled whole by the ning beast. "I found Granny alive, but very uncomfortable, inside the wolf's mach," she told The Once Upon a Times.er ten traumatic minutes inside the wolf, the pair were freed by an axe-wielding odcutter.soon as I saw the wolf on the bed, I knew that something was wrong," stated the oic woodcutter. "You didn't have to be a genius to work out where Granny and had ended up. He'd had the old lady for starters and her granddaughter for the in course."s Riding Hood and her grandmother are now staying with Miss Riding Hood's ther in the village, where they are said to be recovering well. Meanwhile, Mayor tel has announced plans for an investigation into the cunning, wolfish activity in					







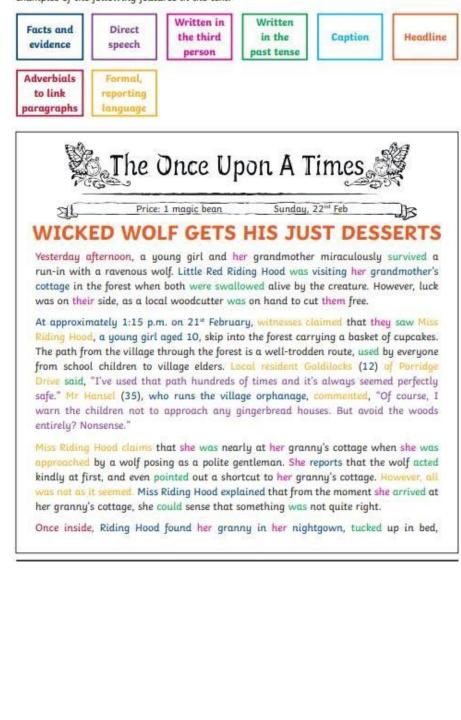
Direct	Analysis of Newspaper Report Features Answers					
adline Speech	Cantion	Written in the past tense	Facts and evidence	Introductio		
hat the person to wh n disguise. Miss Riding Hood alle cunning beast. "I fou tomach," she told The After ten traumatic m voodcutter. As soon as I saw the neroic woodcutter. "Yo Red had ended up. He nain course." Miss Riding Hood and nother in the village, Gretel has announced Fairytale Forest. If she	ges that both she a ind Granny alive, I e Once Upon a Times inutes inside the wo wolf on the bed, I kn bu didn't have to be 'd had the old lady d her grandmother where they are sai plans for an investi	and her granny v but very uncomj s. olf, the pair were new that somethi e a genius to wo for starters and are now staying d to be recoverin gation into the c	vere gobbled wi fortable, inside a freed by an a ing was wrong, rk out where G her granddaugi g with Miss Rid ig well. Meanwi unning, wolfish	hole by the the wolf's xe-wielding " stated the Granny and hter for the ling Hood's hile, Mayor activity in		

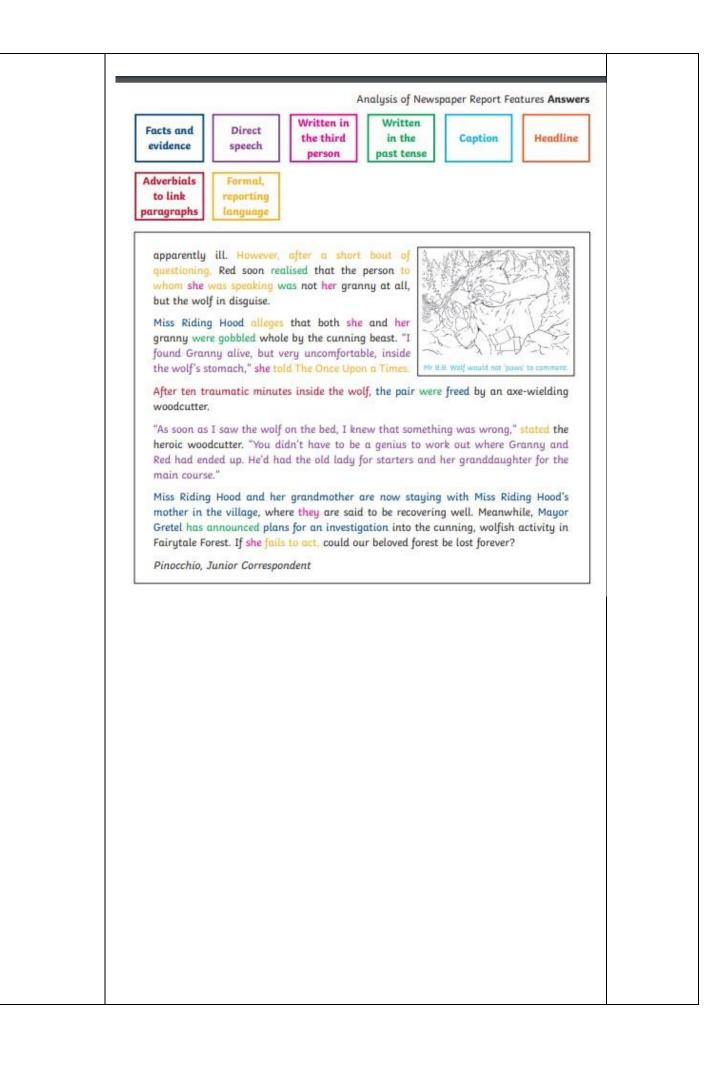
Answers

## Analysis of Newspaper Report Features Answers

Read the following newspaper report about Little Red Riding Hood. Use coloured pencils to find examples of the following features in the text:

Blue/Pink Group





Challenge C	Challenge 6.	
Challenge 6	Using the text from Stig of the Dump Chapter 7 Party Manners write a	
Write a	newspaper report about the leopard who went missing from BOTTOM'S	
WITCE G	MAMMOTH CIRCUS.	
newspaper	Remember to include all the features from above. You could add a name for	
	your newspaper	
report		
	Possible phrases you might use:	
	daring wild act has vanished lurking leopard eyes like green	
	sapphires snarled roared	
	leopard –hunt shrubbery muscles were tense	
	Example	
	Leaping Leopard Escapes Circus	
	Last night a leopard escaped from the famous Bottom's	
	Mammoth travelling circus. Discovered missing just before the	
	seven o' clock performance the keepers were anxious to find her.	
	A massive police search was set up as it was obvious that although	
	A massive police search was set up as it was obvious that although the leopard was tame it could be mischievous!	
	the leopard was tame it could be mischievous!	
	the leopard was tame it could be mischievous! <u>Challenge 7.</u> Instruction Time. You know a set of instructions needs:	
	the leopard was tame it could be mischievous! <u>Challenge 7.</u> Instruction Time. You know a set of instructions needs:   -equipment list/subheadings	
	the leopard was tame it could be mischievous! <u>Challenge 7.</u> Instruction Time. You know a set of instructions needs:   -equipment list/subheadings   -imperative (bossy) verbs cut mix trace etc	
STREE DIIMP	the leopard was tame it could be mischievous!   Challenge 7.   Instruction Time. You know a set of instructions needs:   -equipment list/subheadings   -imperative (bossy) verbs cut mix trace etc   -temporal conjunctions (first, next, second, lastly, )	
OF THE DUMP	the leopard was tame it could be mischievous!   Challenge 7. Instruction Time. You know a set of instructions needs:   -equipment list/subheadings   -imperative (bossy) verbs cut mix trace etc   -temporal conjunctions (first, next, second, lastly, )   -adverbs , carefully slowly	
OF THE DUMP	the leopard was tame it could be mischievous!   Challenge 7. Instruction Time. You know a set of instructions needs:   -equipment list/subheadings   -imperative (bossy) verbs cut mix trace etc   -temporal conjunctions (first, next, second, lastly, )   -adverbs , carefully slowly   -keep it impersonal (next, melt the milk chocolate in a bowl of warm water)	
OF THE DUMP	the leopard was tame it could be mischievous!   Challenge 7. Instruction Time. You know a set of instructions needs:   -equipment list/subheadings   -imperative (bossy) verbs cut mix trace etc   -temporal conjunctions (first, next, second, lastly, )   -adverbs , carefully slowly   -keep it impersonal (next, melt the milk chocolate in a bowl of warm water)   Write a clear set of instructions for someone who wants to make a fancy dress	
OF THE DUMP	the leopard was tame it could be mischievous!   Challenge 7. Instruction Time. You know a set of instructions needs:   -equipment list/subheadings   -imperative (bossy) verbs cut mix trace etc   -temporal conjunctions (first, next, second, lastly, )   -adverbs , carefully slowly   -keep it impersonal (next, melt the milk chocolate in a bowl of warm water)	
OF THE DUMP	the leopard was tame it could be mischievous!   Challenge 7. Instruction Time. You know a set of instructions needs:   -equipment list/subheadings   -imperative (bossy) verbs cut mix trace etc   -temporal conjunctions (first, next, second, lastly, )   -adverbs , carefully slowly   -keep it impersonal (next, melt the milk chocolate in a bowl of warm water)   Write a clear set of instructions for someone who wants to make a fancy dress costume. Think about the type of materials you will need, how you might	
OF THE DUMP	the leopard was tame it could be mischievous!   Challenge 7. Instruction Time. You know a set of instructions needs:   -equipment list/subheadings   -imperative (bossy) verbs cut mix trace etc   -temporal conjunctions (first, next, second, lastly, )   -adverbs , carefully slowly   -keep it impersonal (next, melt the milk chocolate in a bowl of warm water)   Write a clear set of instructions for someone who wants to make a fancy dress costume. Think about the type of materials you will need, how you might make it fit, what will you use to put it together, how will you add extra	
OF THE DUMP	the leopard was tame it could be mischievous!   Challenge 7. Instruction Time. You know a set of instructions needs:   -equipment list/subheadings   -imperative (bossy) verbs cut mix trace etc   -temporal conjunctions (first, next, second, lastly, )   -adverbs , carefully slowly   -keep it impersonal (next, melt the milk chocolate in a bowl of warm water)   Write a clear set of instructions for someone who wants to make a fancy dress costume. Think about the type of materials you will need, how you might make it fit, what will you use to put it together, how will you add extra features, will it be washable etc. Remember to use your Y3 punctuation! You might want to include some good tip. Think about the use of velcro. You might find this hyperlink useful:	
OF THE DUMP	the leopard was tame it could be mischievous!   Challenge 7. Instruction Time. You know a set of instructions needs:   -equipment list/subheadings   -imperative (bossy) verbs cut mix trace etc   -temporal conjunctions (first, next, second, lastly, )   -adverbs , carefully slowly   -keep it impersonal (next, melt the milk chocolate in a bowl of warm water)   Write a clear set of instructions for someone who wants to make a fancy dress costume. Think about the type of materials you will need, how you might make it fit, what will you use to put it together, how will you add extra features, will it be washable etc. Remember to use your Y3 punctuation! You might want to include some good tip. Think about the use of velcro. You might find this hyperlink useful: <a href="https://www.madeeveryday.com/leopard-kitty-costume/">https://www.madeeveryday.com/leopard-kitty-costume/</a>	
OF THE DUMP	the leopard was tame it could be mischievous!   Challenge 7. Instruction Time. You know a set of instructions needs:   -equipment list/subheadings   -imperative (bossy) verbs cut mix trace etc   -temporal conjunctions (first, next, second, lastly, )   -adverbs , carefully slowly   -keep it impersonal (next, melt the milk chocolate in a bowl of warm water)   Write a clear set of instructions for someone who wants to make a fancy dress costume. Think about the type of materials you will need, how you might make it fit, what will you use to put it together, how will you add extra features, will it be washable etc. Remember to use your Y3 punctuation! You might want to include some good tip. Think about the use of velcro. You might find this hyperlink useful:   https://www.madeeveryday.com/leopard-kitty-costume/   Good Instructions	
OF THE DUMP	the leopard was tame it could be mischievous!   Challenge 7. Instruction Time. You know a set of instructions needs:   -equipment list/subheadings   -imperative (bossy) verbs cut mix trace etc   -temporal conjunctions (first, next, second, lastly, )   -adverbs , carefully slowly   -keep it impersonal (next, melt the milk chocolate in a bowl of warm water)   Write a clear set of instructions for someone who wants to make a fancy dress costume. Think about the type of materials you will need, how you might make it fit, what will you use to put it together, how will you add extra features, will it be washable etc. Remember to use your Y3 punctuation! You might want to include some good tip. Think about the use of velcro. You might find this hyperlink useful: <a href="https://www.madeeveryday.com/leopard-kitty-costume/">https://www.madeeveryday.com/leopard-kitty-costume/</a>	
OF THE DUMP	the leopard was tame it could be mischievous!   Challenge 7.   Instruction Time. You know a set of instructions needs:   -equipment list/subheadings   -imperative (bossy) verbs cut mix trace etc   -temporal conjunctions (first, next, second, lastly, )   -adverbs , carefully slowly   -keep it impersonal (next, melt the milk chocolate in a bowl of warm water)   Write a clear set of instructions for someone who wants to make a fancy dress costume. Think about the type of materials you will need, how you might make it fit, what will you use to put it together, how will you add extra features, will it be washable etc. Remember to use your Y3 punctuation! You might want to include some good tip. Think about the use of velcro. You might find this hyperlink useful:   https://www.madeeveryday.com/leopard-kitty-costume/   Good Instructions   A good set of instructions needs:   1. Trile   2. List of Equipment or ingredients	
OF THE DUMP	the leopard was tame it could be mischievous!   Challenge 7. Instruction Time. You know a set of instructions needs:   -equipment list/subheadings   -imperative (bossy) verbs cut mix trace etc   -temporal conjunctions (first, next, second, lastly, )   -adverbs , carefully slowly   -keep it impersonal (next, melt the milk chocolate in a bowl of warm water)   Write a clear set of instructions for someone who wants to make a fancy dress costume. Think about the type of materials you will need, how you might make it fit, what will you use to put it together, how will you add extra features, will it be washable etc. Remember to use your Y3 punctuation! You might want to include some good tip. Think about the use of velcro. You might find this hyperlink useful:   https://www.madeeveryday.com/leopard-kitty-costume/   Good Instructions   A good set of instructions needs:   1. Title	

Challenge 8 Continue with this

SPELL IT. I continue to include the Year 3/4spelling list, first check you can read all the words. Then use the look, cover, write and check method to spell them. Choose a few of the tricky words each day to turn into a sentence. In this pack focus on expanded noun phrases. Underline the spelling in each word.

#### **Challenge 9** Correct the spelling mistakes.

Practice writing the correct spelling in rainbow colours e.g

popular

or break it into syllables

popular

## New Curriculum Spelling List Years 3 and 4

famous

fruit

group

quard

guide

heard

heart

height

history

centre accident century accidentally certain actual circle actually complete address consider although continue answer decide appear describe arrive different believe difficult bicycle disappear breath early breathe earth build eight busy eighth business calendar enough exercise caught

experience important experiment interest extreme island knowledge favourite learn February length forwards library material grammar medicine mention minute natural naughty notice occasion occasionally imagine often increase opposite

ordinary particular peculiar perhaps popular position possess possible potatoes pressure probably promise purpose quarter question recent regular

reign remember sentence separate special straight strange possession strength suppose surprise therefore though thought through various weight woman women

twinkl

# Year 3 and 4 Correct the Spelling Mistake (6)

The spelling mistakes in these sentences have been circled. Write the correct spelling for each circled word in the box.

- 1. Mickey was populer at school.
- 2. We did a spelling and grammer) test today.
- 3. Paul read the instruction (gide) to put the bunk beds together.
- 4. Sarah (ofen) walked the dog in the morning.
- 5. A lot of people showed an(intrest) in joining the rugby team.
- 6. Would you consida selling your bike?
- 7. It is good to do some exerrcise every day.
- 8. The road was flooded and therefour it was closed.
- 9. The security gard walked around the car park.

#### Each sentence below has one word that is incorrect. Write the correct spelling of the word in the box.

- 1. Seprate the coloured clothes from the white clothes before washing.
- 2. We are probly too late to get that bus now.
- 3. The weather was so exchreme. It was really windy.
- 4. I found it hard to breave in the smoke.
- 5. I made Mum a card with a hart on the front.
- 6. It took great strenf to lift that huge bag of books.
- 7. Did I menshun it's my birthday tomorrow?
- 8. The maths test was really diffikult.

-

9. There was a lot of preshure for them to win this match.

Cwinki which the state of the same

vers for spelling		
<u>akes</u>	Year 3 and 4 Correct the Sp	elling
	Mistake (6) Answers	
	The spelling mistakes in these sentences have been circl correct spelling for each circled word in the box.	led. Write the
	1. Mickey was popule) at school.	popular
	2. We did a spelling and gramme) test today.	grammar
	3. Paul read the instruction gide to put the bunk beds together.	guide
	4. Sarah ofen walked the dog in the morning.	often
	5. A lot of people showed an (intrest) in joining the rugby team.	interest
	6. Would you consida)selling your bike?	consider
	7. It is good to do some exerrcise every day.	exercise
	8. The road was flooded and therefour it was closed.	therefore
	9. The security gard walked around the car park.	guard
	Each sentence below has one word that is incorrect. Wri spelling of the word in the box.	te the correct
	1. Seprate the coloured clothes from the white clothes before washing.	separate
	2. We are probly too late to get that bus now.	probably
	3. The weather was so exchreme. It was really windy.	extreme
	4. I found it hard to breave in the smoke.	breathe
	5. I made Mum a card with a hart on the front.	heart
	6. It took great strenf to lift that huge bag of books.	strength
	7. Did I menshun it's my birthday tomorrow?	mention
	8. The maths test was really diffikult.	difficult
	9. There was a lot of preshure for them to win this match.	pressure